Guidance Note Choosing the right heating system

ChurchCare

16,000 buildings. One resource

- ᠿ-



One of the most important challenges facing churches today is providing sufficient comfort for the many different users of the building, from worshippers to staff to visitors. A church's heating system affects its fabric, its contents, its congregation and its mission. There is no universal solution to making a church comfortable and the key to arriving at a solution that provides reasonable comfort at a reasonable cost is to devote sufficient time and effort to understanding the particular needs of your own church. This document is intended to guide those considering upgrading an existing heating system or installing new heating through the planning and decision making processes involved.

Choosing the right heating system

In an ideal world church buildings would be maintained at a carefully assessed low level of background heating all the time.

This would provide a reasonable temperature for those using the church throughout the week and reduce the amount of warming up required for services or events. Some churches are able to do this, largely on the basis that they are used and open every day and find that continuous low-level heating is less costly than trying to warm users from scratch.

However, many church buildings are in small communities and are used too infrequently for this approach to be considered viable.

Each church will have different needs and resources but a good guiding principle is to try to warm the people, not the building, so that the congregation and users of the church building feel reasonably comfortable where they are sitting rather than have the feeling of walking into a cosy space as soon as they open the door.

Avoiding pitfalls

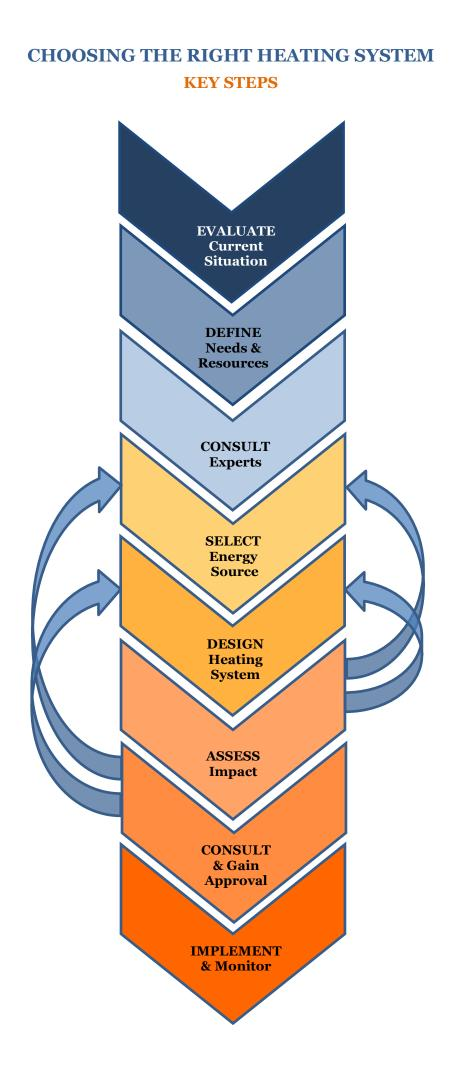
The most common pitfall for those involved in designing a heating system for a church is to focus on heating the air. In a typical tall church building this may mean that you end up expensively heating the rafters and pulling cold air in under the door.

The first step should be to understand when and why people are uncomfortable and the different needs of different users. Simple solutions that prevent personal heat loss should definitely not be discounted (one church we know of has provided its congregation with cloaks).

The advice of professionals with relevant experience should be sought. It is important that difficult decisions are not assigned to those who have limited experience. Plan ahead and remember that new heating will involve an on-going financial commitment for both fuel and maintenance.

This note outlines the different stages in the process and provides a checklist of the key actions at each stage. It also lists a number of questions that PCCs may want to ask as they move through the process.

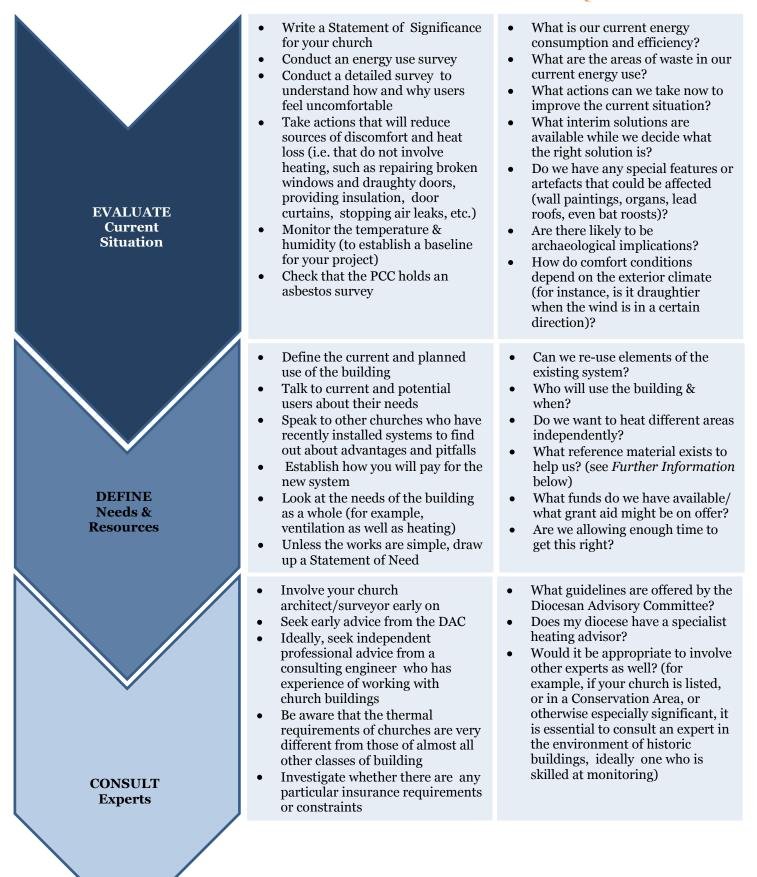
In order to help parishes understand the various options available a summary of key facts relating to the different energy sources and heat emitters on offer has been included. This note is not intended to be exhaustive and parishes will need to conduct their own research as well: sources of further information have been given for each step in the decision making process.



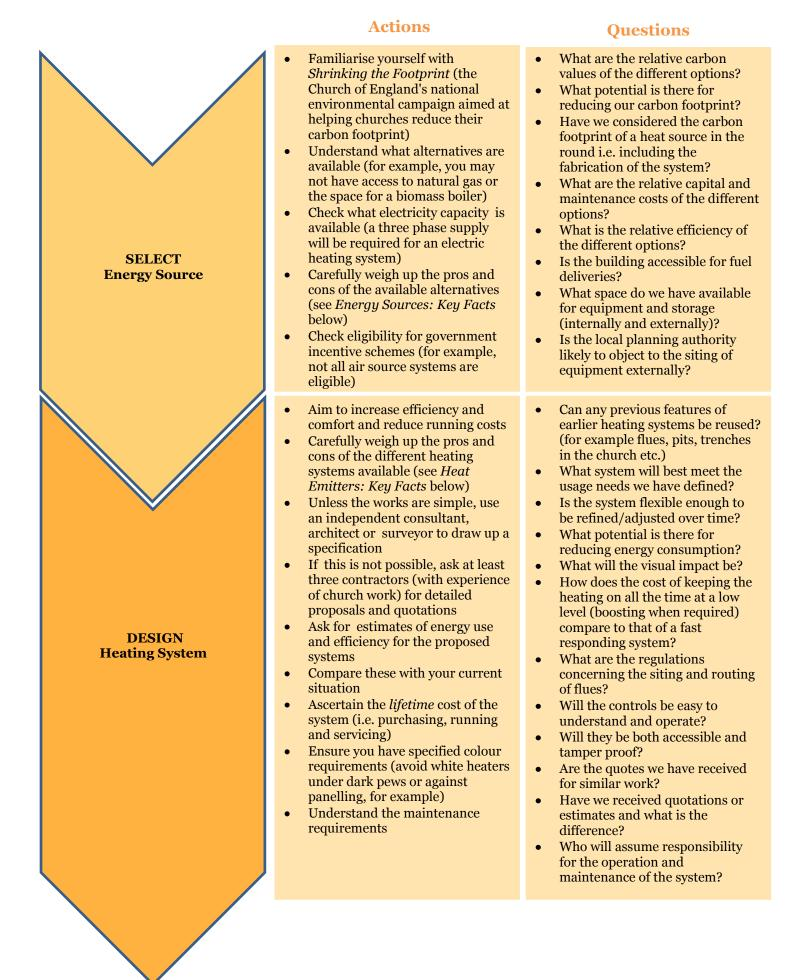
CHOOSING THE RIGHT HEATING SYSTEM ACTIONS & QUESTIONS

Actions

Ouestions

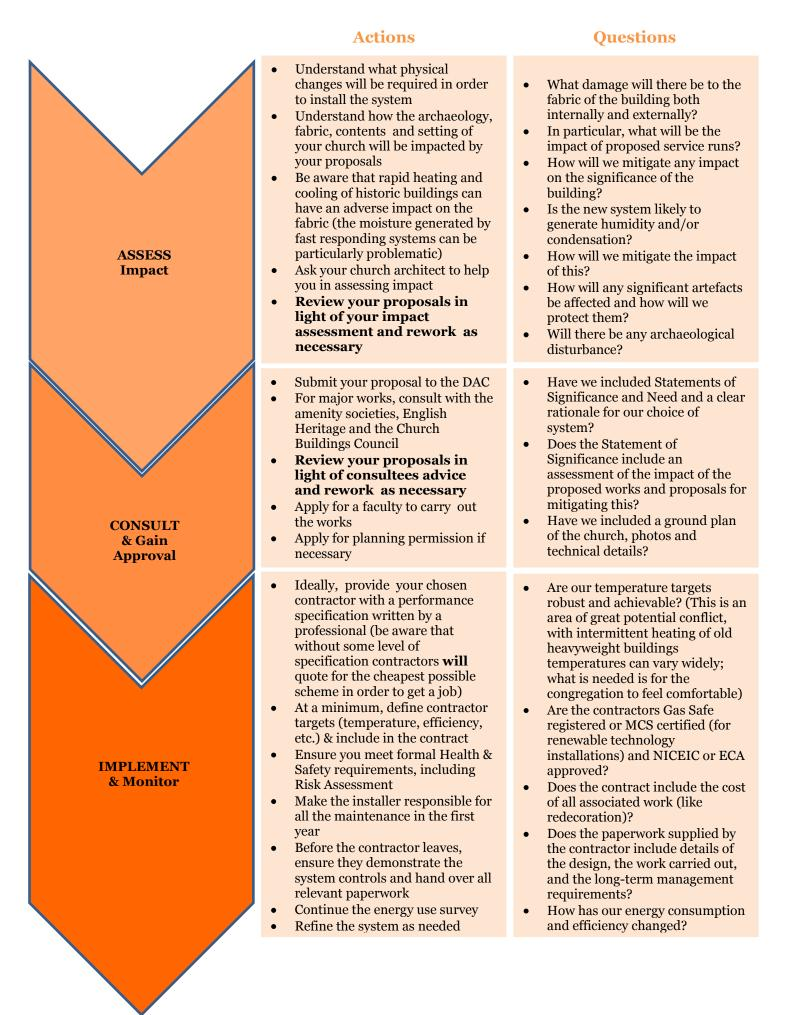


CHOOSING THE RIGHT HEATING SYSTEM ACTIONS & QUESTIONS



CHOOSING THE RIGHT HEATING SYSTEM

ACTIONS & QUESTIONS



CHOOSING THE RIGHT HEATING SYSTEM ENERGY SOURCES: KEY FACTS*

ENERGY SOURCE	Renewable yes/no	Carbon Emissions zero/low/ med/high**	Capital cost £	Running cost £	Efficiency *	Other comments
Oil	no	med	££	££	*	 requires on site storage & delivery must be stored inside a bund (a wall designed to prevent leaks from the storage tank)
Electricity	some sources	high (unless from renewable sources)	£	£££	***	 can be appropriate for occasional or local heating can be the most efficient solution for churches under 300 m² can be expensive when used to run a boiler unless rated at less than 35kW
Natural gas	no	med	£	££	**	• requires a mains supply nearby
LPG	no	med	£	£££	**	 requires on site storage & deliveries sometimes used when natural gas is not available
Biomass	yes	low	££	£-££	***	 requires on site storage & delivery needs attention every other day; not recommended for weekend only use wood pellet stoves can be used in small areas like chapels may be eligible for the renewable heat incentive (RHI)
Ground source heat pumps	yes	low (powered by electricity so not carbon neutral)	£££	£-££	**	 requires extensive digging may need to be on for long periods in cold weather perform better with underfloor or war air heating than radiators works best in combination with insulation and draught proofing can be used to provide hot water but this reduces efficiency may be eligible for the RHI
Air source heat pumps	yes	low (powered by electricity so not carbon neutral)	££	£-££ (£££ in very cold weather)	** (lower in very cold weather)	 works with outside temperatures to -5° but effectiveness decreases with temperature may need to be on for long periods in cold weather can be noisy performs better with underfloor or warm air heating than radiators work best in combination with insulation and draught proofing can be used to provide hot water but this reduces efficiency may be eligible for the RHI (not air-to air systems) vandalism is a risk
Solar thermal panels	yes	zero	£	0-£	*	 used to provide hot water in winter will need to be supplemented by other water heating equipment may be eligible for government incentives may require planning consent may be eligible for the RHI
Solar photovoltaic panels	yes	zero	££(panels) £££(tiles)	0-£	**	 used to generate cheap electricity but unlikely to generate all you need can be sited on outbuildings may require planning consent may be eligible for the Feed-In Tariffs scheme

*These tables are intended as a guide. Every church building has a different set of circumstances and needs so you should consult your DAC advisor at an early stage in the decision making process.

** carbon emissions measured at the point of use. Life cycle CO₂ emissions depend upon details of supply chains, production techniques, transport distances, etc.

CHOOSING THE RIGHT HEATING SYSTEM

HEAT EMITTERS: KEY FACTS

HEAT EMITTER	What is heated?	Suitable for occasional use?	Impact on the building	Other comments
Underfloor heating Energy sources: oil, gas, biomass, ground source, air source (as part of a wet system) electricity (mains connection or as part of a wet system)	the floor and the air immediately above	no, requires continuous use to be effective	 can be beneficial if used to provide ambient background heat installation necessitates removal of pews and replacement of existing floor installation necessitates digging below floor level (and archaeological costs will be high as a result) 	 uses hot water pipes or electrical heating elements may need to be supplemented with other types of emitter if concrete floors are poorly designed may drive moisture up adjacent walls and columns: limecrete floors can avoid this can be difficult to access for repairs
Radiators Energy sources: oil, gas, biomass, air source, ground source (as part of wet system) oil (oil filled) electricity (mains connection or as part of a wet system)	the ambient air	electric panels only	 can be beneficial if used to provide ambient background heat 	 in certain locations may need to be fitted with protective guards to avoid burning low surface temperature radiators are available perform poorly with air & ground source heat pump systems oil filled radiators can be very small and can be painted
Heated pipes Energy sources: oil, gas, biomass, air source, ground source (as part of a wet system)	the ambient air	no, requires continuous use to be effective	 heat can have an adverse effect on woodwork if pipes are near pews old damaged grilles can be remade 	 often part of an old installation and can sometimes be reused for background heating (may crack if heated rapidly)
Convectors (forced and fan) Energy sources: oil, biomass (as part of a wet system) electricity, gas (mains connection, direct fired, or as part of a wet system) air source (as part of an air-to-air system)	the air – but can result in a cold floor and a warm ceiling	yes	 gas fired convectors need an external flue for each unit which can be unsightly and damage the building heat up and cool down rapidly which can have a negative effect on the fabric of the building wall hung units used in conjunction with some air & ground source systems can be unsightly, floor standing units are preferable 	 rapid warm up time for occasional use there are dangers associated with moisture with fast responding systems. These can pose a threat to the fabric can be noisy; avoid industrial equipment maintenance costs can be high may need to be fitted with protective guards to avoid burning can be easy to install and control
Electric radiant (quartz ray) heaters Energy sources: electricity	warm individuals, not the air	yes	 can be installed with little damage to the fabric of the building but can be visually intrusive radiation can have a negative impact on fabric, fixtures and fittings if poorly positioned 	 can be incorporated into chandeliers users can experience discomfort air temperature still needs to be maintained at an acceptable level so supplementary heating may be necessary
Storage heaters Energy sources: electricity	the ambient air	yes	 minimal - if significant furnishings and monuments are not disturbed 	 may be suitable for rural churches difficult to control use effectively
Electric local heating Energy sources: electricity	individuals and the pews	yes	 heat can have an adverse effect on woodwork if poorly positioned or protected 	 under pew tubes, panel heaters or heated cushions may be suitable for rural churches not favoured by some insurers so check first
Heated curtains Energy : source electricity	disrupt the air flow	yes	 do not stop air & moisture passing through, consider a real curtain instead 	 expensive to run have a short life

CHOOSING THE RIGHT HEATING SYSTEM Further information					
EVALUATE Current Situation	Guidance on writing a Statement of Significance can be found at <u>http://www.churchcare.co.uk/churches/guidance-advice/making-changes-to-your-building/changing-your-church/statements-of-significance-need</u>				
	An online tool for monitoring your building's energy usage is available at <u>www.shrinkingthefootprint.smeasure.com</u>				
	The Revd Ruth Lampard, Associate Vicar at St Mary the Boltons, shows how regular meter reading can lead to energy saving initiatives with significant long-term benefits at <u>http://www.youtube.com/watch?v=MdDk2icT7tQ</u>				
	This presentation by Matt Fulford of Sustain looks at what churches can do to improve their energy efficiency without making major changes, as well as other topics <u>http://www.sustain.co.uk/images/files/Heating-without-Hot-Air-Conference.pdf</u>				
DEFINE Needs & Resources	Guidance on writing a Statement of Need can be found at <u>http://www.churchcare.co.uk/churches/guidance-advice/making-changes-to-your-building/changing-your-church/statements-of-significance-need</u>				
CONSULT Experts	Contact details for your DAC can be found at <u>http://www.churchcare.co.uk/churches/church-buildings-council/who-s-who/dacs</u>				
	The CIBSE website at <u>http://www.cibse.org/index.cfm?go=page.view&item=213</u> provides information on specialists in the heating of religious buildings				
SELECT Energy Source	The Energy Saving Trust provides in depth information on renewable energy sources although most of the examples given are based on domestic usage. They also have an advice line <u>www.energysavingtrust.org.uk</u>				
	The Cathedral & Church Buildings Division (CCB) of the Church of England publishes guidance notes on the various sources of renewable energy at http://www.churchcare.co.uk/churches/guidance-advice/all-guidance-notes				
	Shrinking the Footprint is the Church of England's national environmental campaign aimed at helping the Church's buildings reduce their carbon footprint <u>www.shrinkingthefootprint.org</u>				
	www.confusedaboutenergy.co.uk enables you to compare the price of fuels per kw/h				
	A guide to green electricity suppliers is available from the consumer organisation Ethical Consumer at <u>http://www.ethicalconsumer.org/buyersguides/energy/greenelectricitysuppliers.aspx</u>				
	Helpful background on the Renewable Heat Incentive (RHI) can be found at <u>http://www.rhincentive.co.uk/</u>				
	<i>Renewable Energy and Energy Efficiency in Churches, parts 1 & 2</i> Peterborough Diocesan Advisory Committee at <u>www.peterboroughdiocesanregistry.co.uk</u> (see also the <i>Church Heating Guidance Notes</i>)				
DESIGN Heating System	<i>Heating Your Church</i> William Bordass and Colin Bemrose (Church House Publishing: London, 1996), ISBN 0-7151-7570-X provides extensive guidance on the decision making process when changes to heating are being contemplated				
	The CCB publishes a guidance note on under-floor heating at http://www.churchcare.co.uk/churches/guidance-advice/all-guidance-notes				
IMPLEMENT & Monitor	An online tool for monitoring your building's energy usage is available at <u>www.shrinkingthefootprint.smeasure.com</u>				
Other sources: • New Work in Histor <u>heritage.org.uk/pub</u> • Conservation of cult of worship BS EN	ric Places of Worship, 2 nd edition English Heritage <u>http://www.english-</u> lications/new-work-in-historic-places-of-worship/ trural property. Indoor climate. Guidelines for heating churches, chapels and other places 15759-1:2011 (British Standards Institute: 2011) ISBN 978-0-580-60908-4 care.co.uk/about-us/past-events/575-heating-event-2012				
Tell us a	bout your own experience of installing a new heating system email <u>churchcare@churchofengland.org</u>				